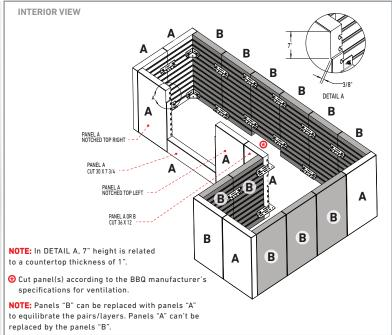
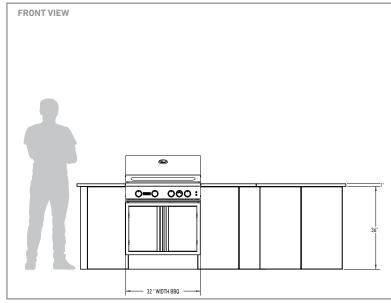
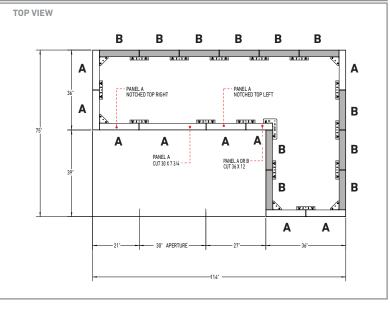
L-SHAPE BBQ











IMPORTANT: It is recommended to follow the BBQ manufacturer's specifications for ventilation and clearances. Belgard is not responsible for the conformity of connections, clearances and ventilation. BBQ, countertop and accessories are not included.

REQUIRED PANELS		
CLOSED END 18 x 36 PANEL 9 X		
18 x 36 PANEL 11X		
CLOSED END 6 x 36 PANEL 0X		
6 x 36 PANEL 0x		
IMPORTANT: 18 x 36 panels are sold in pair/layer or in full pallet only. 6 x 36 panels are sold per unit or in layer or in full pallet.		

REQUIRED HARDWARE		
	ANCHOR SLIDE AND NUT	76x
	JOINING PLATE	26x
	OUTER CORNER	10x
	INNER CORNER	2x
and and and and and	STRETCHER	1x

TOTAL WEIGHT 2865 Lbs